Liftlium



SUPERCHARGE

YOUR JOURNEY



TOP 5 EXTERIOR FEATURES

- 1. 30 Gallon off-grid fueling station
- 2. E-Rated tires highest rated tires in its class
- 3. Secure and stable fold-up steps
- 4. Full length awning for maximum protection and shade
- 5. Galvanized steel wheel wells and front rock guard for protection

TOP 5 INTERIOR FEATURES

- 1. King size walk around beds on every floor plan
- 2. Secure tie downs in the garage featuring more than any other brand
- 3. Durable Diamond garage floor and entry providing one of the most durable flooring for driving in toys
- 4. 8' Ceiling to fit all your toys
- 5. 10.7 ft.³ refrigerator / 12 Volt with doodle station



Lithium is a wide body entry level toy hauler and is loaded with features. storage with aqua shed door and seal, conveniently placed hot/cold showith LED lighting along with lighting underneath the unit.



Beautifully designed interior with an solid pressed counter tops with plenty of space and cabinetry.



Plenty of living space comes equipped with a jack-knife sofa for more natural light and air through and happijack bed system in the garage.







Lithium units are generator prepped, has about 30 sq. feet of outside wer on the door side of the unit. Our Lithium's come with a 19" awning



True wide body design to fit all stock side by sides. Featuring 6 tie downs, more than any other brand to safely secure your toys up to 5000 lbs.



sleeping capacity. Beautiful large windows to let the

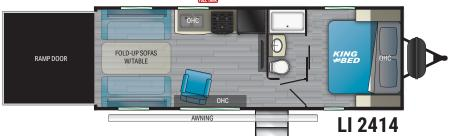


Luxurious master bedroom with a king size bed with additional storage and closets on each side of the bed.

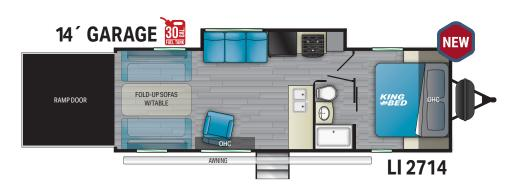




Length – 29´2″ Height – 12´2″ Dry – 6,360 lbs. Hitch – 1,060 lbs. GVWR – 10,600 lbs.



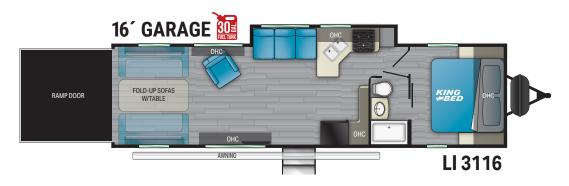
Length – 31´7″ Height – 12´2″ Dry – 7,900 lbs. Hitch –1,510 lbs. GVWR – 11,910 lbs.



Length – 38'8" Height – 12'2" Dry – 8,850 lbs. Hitch – 1,550 lbs. GVWR – 10,600 lbs.



Length – 36´2″ Height – 12´2″ Dry – 8,360 lbs. Hitch – 1,270 lbs. GVWR – 10,600 lbs.





WWW.HEARTLANDRVS.COM









Product information is as accurate as possible as of the date of publication of this brochure. Due to Heartland's commitment to continuous product improvement, floorplans, materials, components, features, measurements, specifications, options, etc. are subject to change at any time without notice or obligation. In certain conditions some additional equipment may be needed. Photos may show optional equipment or props used for photography purposes only. Heartland has listed the approximate base weight of the trailer without the optional equipment included. Optional equipment will impact the weight of the trailer. Please locate the weight sticker attached to the trailer you are considering for the most accurate trailer weight. Tow Vehicle Caution: Owners of Heartland recreational vehicles are solely responsible for the selection and proper use of tow vehicles. All customers should consult with the motor vehicle manufacturer or their dealer concerning the purchase and use of suitable tow vehicles for Heartland products. Heartland disclaims any liability or damages suffered as a result of the selection, operation, use or misuse of a tow vehicle. Heartland's limited warranty does not cover damage to the recreational vehicle or the tow vehicle as a result of the selection of the tow vehicle. Overall length for a Travel Trailer is defined as the body length of the trailer including hitch, meaning bumper to hitch/pin) it does not include rear ladder of spare tire. Optional pin boxes will affect overall length.