

## TOP REASONS TO OWN A ELKRIDGE

## **TOP 5 INTERIOR FEATURES**

- 1. Elkridge Master Suite King bed with under bed storage, washer/dryer prep, and 6´4" ceiling heights
- 2. Connex entertainment center 50" big screen TV with built in soundbar, optimal viewing areas on all floor plans, and 40" fireplace
- 3. Woven Flooring Zero carpet in main living area
- Handcrafted Hardwood Design Shaker style hardwood cabinetry with hidden hinges, hardwood drawer fronts with full
  extension ball bearing guides, and hardwood table tops throughout
- 5. Master Chef Kitchen Residential french door refrigerator, single basin farm style sink with residential faucet and pull-out sprayer and 30″ convection microwave over 22″ stainless steel oven



## **TOP 5 EXTERIOR FEATURES**

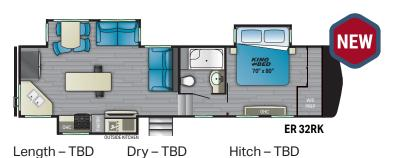
- Azdel laminated sidewalls with lightweight non-wood substrate, sound barrier and better insulation value
- 2. Patent pending Stor-Mor three sided access to basement with 30% more capacity
- 3. Let's Go Hydraulic 6-Pt hydraulic one touch auto leveling system and main slide-out system
- 4. Polar Vortex Dual Ducted A/C System 15k main A/C with a 13.5k secondary A/C and H-ducted system for high efficiency output
- 5. Elkridge Easy Tow Roto Flex pin box, dual 7000# Dexter Axles with Nev-R-Adjust brake system, and F-Rated tires



OUTDOOR LIFESTYLE

INDOOR LUXURY

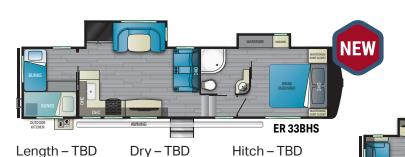


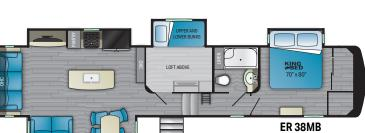




Length - 35'9" Dry - 12,000 Hitch - 2,260

Dry - 12,330

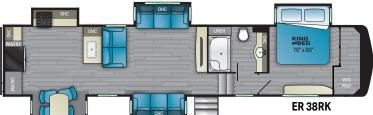




Hitch - 2,470

Dry - 13,210

Length - 41'5"



Length - 40 '5"



Length - 41'3" Dry - 13,460 Hitch - 3,000 Length - 42´1" Dry - 12,960 Hitch - 2,540



Length - 40'5" Dry - 13,525 Hitch - 2,620

Product information is as accurate as possible as of the date of publication of this brochure. Due to Heartlands commitment to continuous product improvement - floorplans, materials, components, features, measurements, specifications, options, etc. are subject to change at any time without notice or obligation. In certain conditions some additional equipment may be needed. Photos may show optional equipment or props used for photography purposes only.

Heartland has listed the approximate base weight of the trailer without the option equipment included. Option equipment will impact the weight of the trailer. Please locate the weight sticker attached to the trailer you are considering for the most accurate trailer weight.

Tow Vehicle Caution: Owners of Heartland recreational vehicles are solely responsible for the selection and proper use of tow vehicles. All customers should consult with a motor vehicle manufacturer or their dealer concerning the purchase and use of suitable tow vehicles for Heartland products. Heartland disclaims any liability or damages suffered as a result of the selection, operation, use or misuse of a tow vehicle. Heartland's limited warranty does not cover damage to the recreational vehicle or the tow vehicle as a result of the selection of the tow vehicle.

www.heartlandrvs.com

ER 37BAR

Hitch - 2,725







