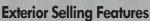
GATEWAY









- Dexter Axles with never adjust brakes
- 16" aluminum wheel with F rated tires
- Mor/Ryde CRE 3000 Suspension System
- 6 point hydraulic leveling system
- 4 step aluminum entry steps
- Mor/Ryde StepAboveTM (3230CK & 3700RD)
- Hi-Gloss metallic fiberglass gelcoat walls
- · Gelcoat two tone fully painted front cap
- · Solar prep standard to roof
- Rear view camera prep standard
- 1" Slam latch baggage doors with metal handles
- · Max-Airflo tinted windows
- 30" Friction hinged entry door with large window
- · Power awning with LED light strip
- UDC center with heated & enclosed pull valves
- Outside shower, black tank flush, winterize, light, outlet all conveniently located in UDC center.
- Dual zone 28.5K BTU A/C with "H" ducted system
- 13' 3" straight roofline design for added head room, bigger windows, taller slide out heights (most models)

Interior Selling Features

- LED backlit hardwood slide out fascia
- 7' Tall interior slide out heights
- TV standard entertainment centers (most models)
- DVD/CD/AM/FM Stereo with Blue tooth and USB outlet
- · LED ceiling lights and accent lighting above cabinets
- Residential flooring
- R2X Stain resistant carpet with padding
- · Residential tri-fold sofa
- Reclining theater seats
- European style hidden hinges
- Anti-microbial solid surface C-tops with accent lighting in kitchen
- Residential kitchen backsplash
- Stainless steel appliances
- Flush mount glass top stove
- 30" residential microwave oven
- Residential refrigerator with 1,000 watt inverter
- Free standing dinette with 2 stationary & 2 folding chairs
- 1 piece fiberglass shower/seat per floor plan
- Solid surface bathroom counter-tops with LED lit sink
- Pillow top mattress with finished storage underneath
- Huge closets with stackable washer & dryer prep



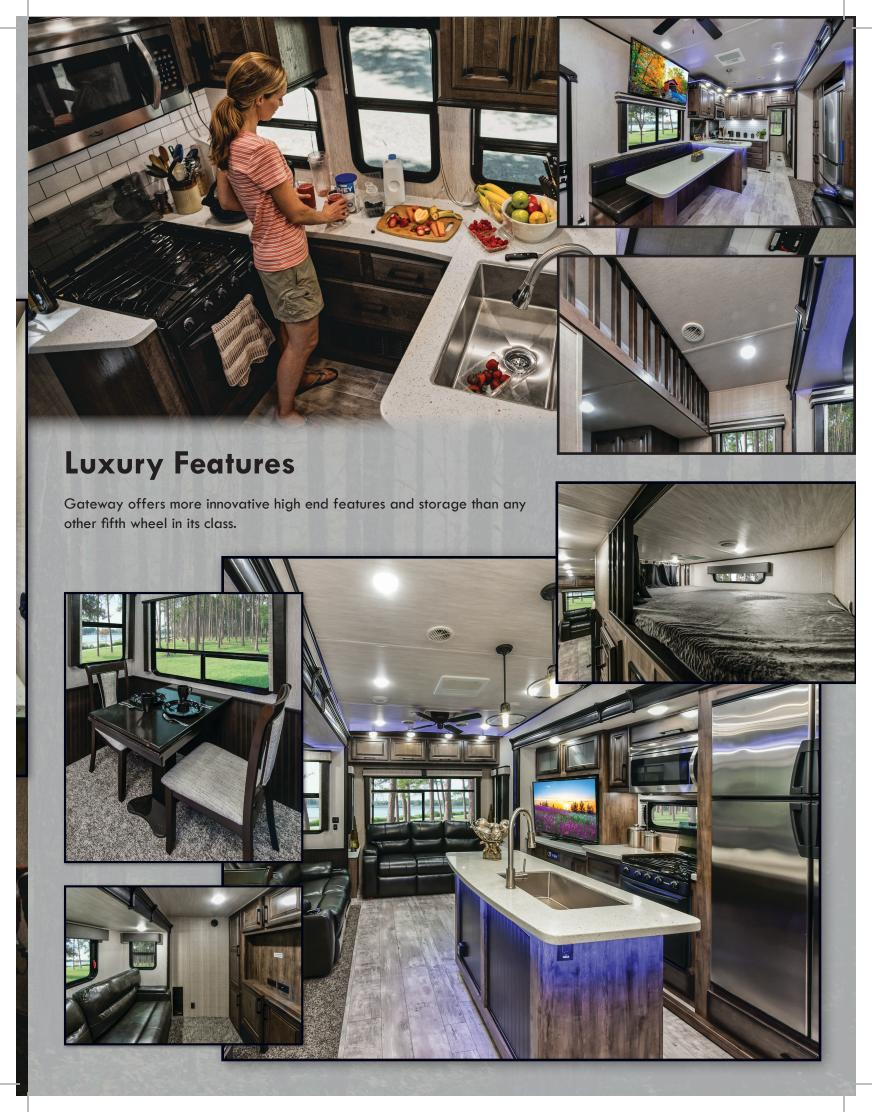


It's in the Details...

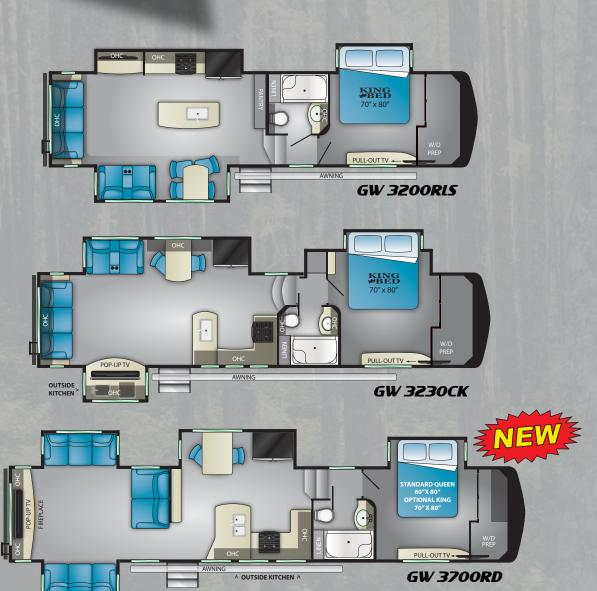
Gateway has been designed deliberately with attention to every detail. Exquisite walnut wood cabinet doors, double top stitched furniture arranged for comfort and conversation, residential solid surface countertops in an ergonomically designed kitchen. The new Gateway is the ultimate in high end luxury RVing. Gateway is designed to appeal to the senses while offering maximum value.

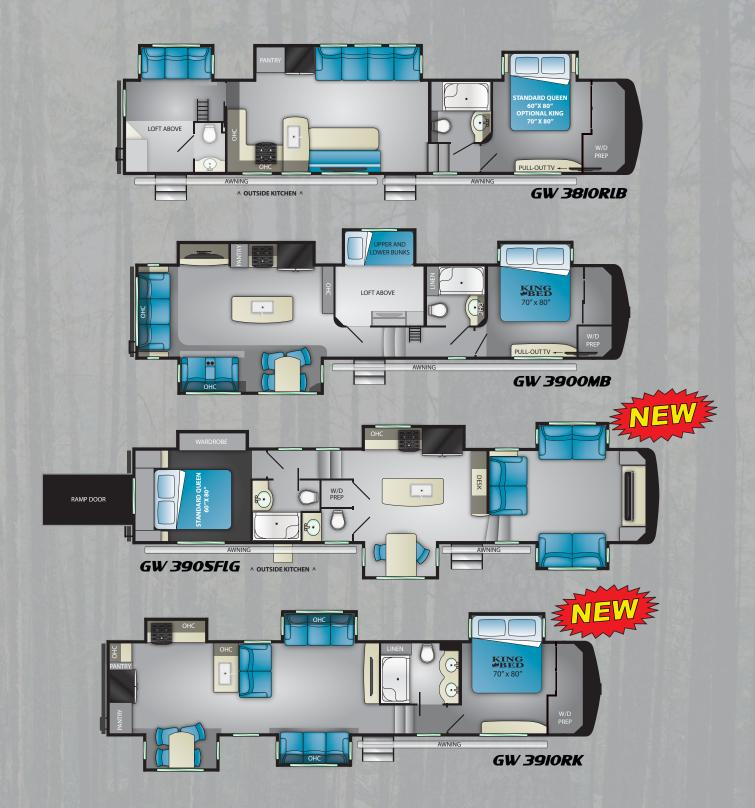












			A STATE OF THE STA				
MODEL	3200 RLS	3230 CK	3700 RD	3810 RLB	3900 MB	3905 FLG	3910 RK
LENGTH	35' 9'	37' 11"	42' 7"	43' 2"	42' 1"	44' 3"	42' 1"
DRY	11,690	12,685	13,670	13,880	13,635	14,990	TBD
HITCH	2,190	2,295	2,360	2,525	2,605	3,460	TBD
GVWR	16,000	16,000	16,000	16,000	16,000	18,000	16,000
AXLES	7,000	7,000	7,000	7,000	7,000	7,000	7,000
BLACK TANK	45 GAL	45 GAL	45 GAL	90 GAL	45 GAL	45 GAL	45 GAL
GREY TANK	90 GAL	90 GAL	90 GAL	90 GAL	90 GAL	90 GAL	90 GAL
FRESH TANK	65 GAL	65 GAL	65 GAL	65 GAL	65 GAL	65 GAL	65 GAL





Over 40 men and women located in a dedicated facility servicing our customers every day. With a dealer network of over 400 locations across the U.S. and Canada, you're never far from an authorized Heartland dealer.

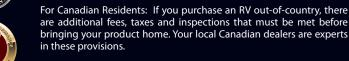


BENEFITS OF PURCHASING YOUR RV LOCALLY:

- You enjoy valuable relationship building with Dealer Representatives, close to your home, who will explain the features and benefits of the product.
- You receive a full product orientation prior to delivery, which includes hands-on directions for many of the coach's systems and functions. You are also introduced to the Dealership's Service/Parts/Warranty personnel who are at the ready to help you with any issues you may encounter, now and in the future.
- You enjoy customer PRIORITY. Dealerships generally service their purchasing customers first others may experience long delays and miss opportunities to use their RV. What is it worth for you to have a dealership's full attention and motivation to satisfy you when you need service in a timely manner?
- Valuable TAX dollars and jobs stay in YOUR community which pays for your roads, schools, police and fire departments.



DON'T UNDERESTIMATE CUSTOMER SERVICE & PERSONAL CARE!





Community. Convenience. Close-to-home.

Where you purchase your recreational vehicle is ultimately your decision but Heartland urges you to consider buying at your local dealer. Dealers are part of your community, providing jobs and contributing to your local economy. These dealers are under obligation to provide warranty service for products they sell, but are not legally required to service products purchased from other dealers. At some point, you may need to return to the dealer you buy from - why not stay close to home? After all, home is where your Heartland is!



Visit HEARTLAND on:









www.HEARTLANDRVS.com

Product information is as accurate as possible as of the date of publication of this brochure. Due to Heartlands commitment to continuous product improvement - floorplans, materials, components, features, measurements, specifications, options, etc. are subject to change at any time without notice or obligation. In certain conditions some additional equipment may be needed. Photos may show optional equipment or props used for photography purposes only.

Heartland has listed the approximate base weight of the trailer without the option equipment included. Option equipment will impact the weight of the trailer. Please locate the weight sticker attached to the trailer you are considering for the most accurate trailer.

Tow Vehicle Caution: Owners of Heartland recreational vehicles are solely responsible for the selection and proper use of tow vehicles. All customers should consult with a motor vehicle manufacturer or their dealer concerning the purchase and use of suitable tow vehicles for Heartland products. Heartland disclaims any liability or damages suffered as a result of the selection, operation, use or misuse of a tow vehicle. Heartland's limited warranty does not cover damage to the recreational vehicle or the tow vehicle as a result of the selection of the tow vehicle.



Heartland Recreational Vehicles 2831 Dexter Drive Elkhart, Indiana 46514 574-262-5992 Your Authorized Heartland Dealer: